

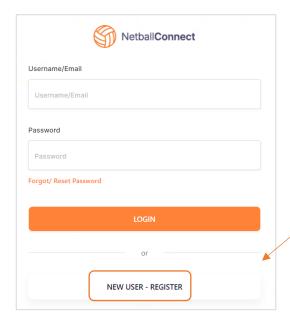
### Netball Connect Quick Reference Guide

### **PLEASE NOTE:**

- THIS TEAM REGISTRATION PROCESS IS FOR ENTITY TEAM ENTRIES DIRECT TO A COMPETITION.
- ENTITY TEAMS ARE NOT AFFILIATED TO A CLUB.
- IF YOU ARE A MEMBER OF A CLUB PLEASE REGISTER AS AN INDIVIDUAL VIA LINK PROVIDED TO YOU BY YOUR CLUB.

### REGISTERING A DIRECTLY INTO A COMPETITION

Only one Team Representative to register the team to avoid duplicate team entries. Click the registration link provided to you by the Competition Organiser. The link will take you to this page:



If the participant has never created an account with Netball Connect, select New User – Register.

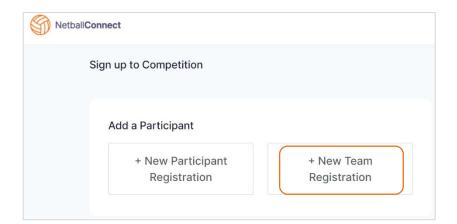
If the participant has already downloaded the Netball Connect app and created an account, they can login using the same username (email) and password.

If you have an account and have forgotten your password, please select Forgot/Reset Password.

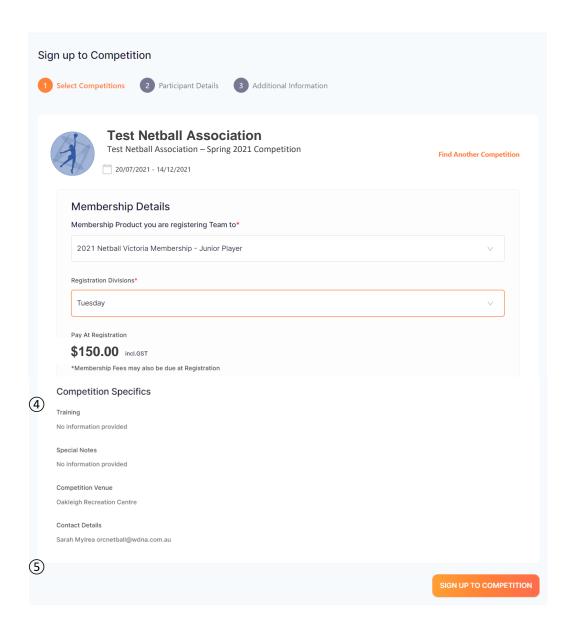








Select +New Team Registration.



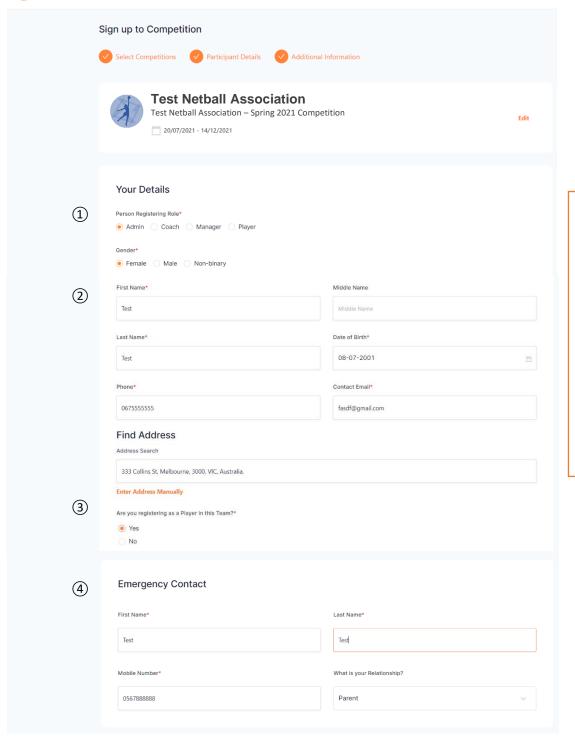
- ① Select the Membership Product Junior or Senior, this is for yourself as Team Contact. This fee includes Netball Victoria Membership and Team Entry for the competition.
- ② Select the Registration Division you want to register to the team to.
- (3) The competition fees show here, you have several options of how your team pays fees.
- 4 Review Competition Specific information.
- (5) Select Sign Up to Competition to continue.









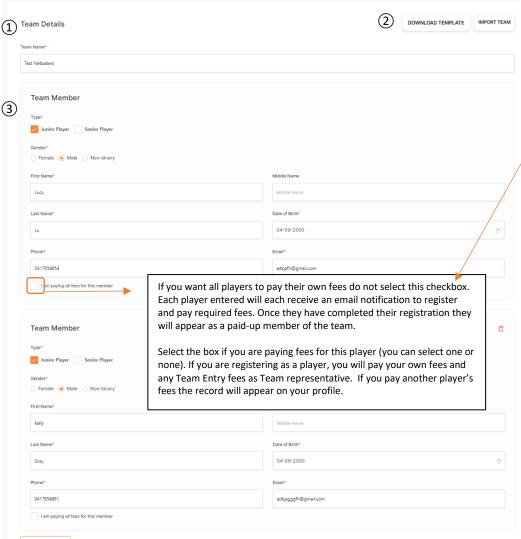


- ① Select your role. If you are playing in the team select Player. You can select another role here and then select at step ③ that you are also registering as a player.
- ② Enter personal details as asked in the fields.
- ③ Select Yes or No if you are playing in the team.
- 4 Enter Emergency Contact information.









- 1 Enter the team name.
- ② You can continue without adding team members by clicking next to complete team entry and your own registration (if you are a player).

To add team members now select +Add Team Members and enter players names, date of birth, email, and phone number or you can select Download Template, enter team players details into the excel, save the doc and then select Import Team. See sample completed team list below. NOTE: Once data is uploaded you may need to add '0' to the front of mobile numbers.

- ③ Which ever option you choose, your team members are listed.
- (5) Click *Next* to continue.

+ Add Team Member





## Sample Completed Team List to upload

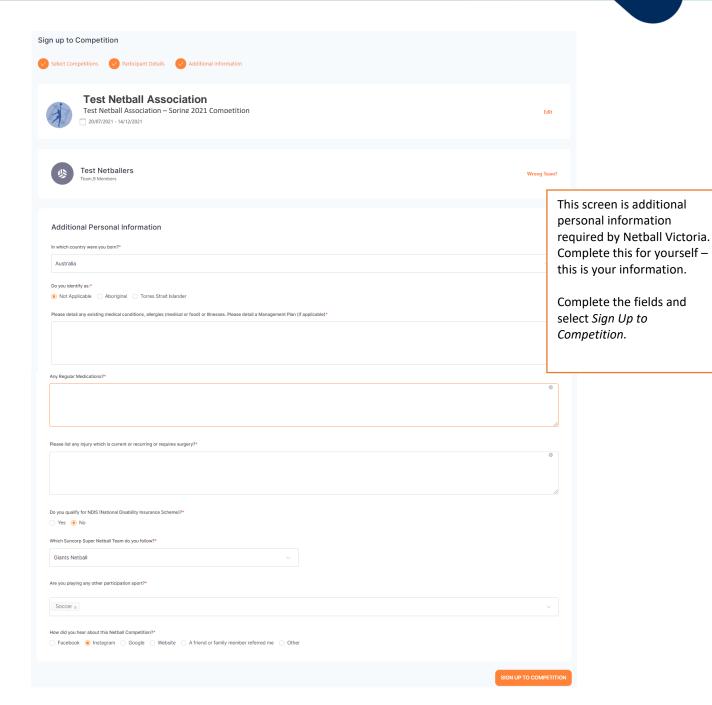
Туре	Gender	First Name	Middle Name	Last Name	Date of Birth	Phone	Email
Junior Player	Male	Lucy		Lu	4/09/2000	0417654654	adkjafh@gmail.com
Senior Player	Female	Julie		Jones	4/09/2000	0417654655	kdafhlk@gmailco
Junior Player	Non-Binary	Sarah		Smith	4/09/2000	0417654656	adkjddafh@gmail.com
Junior Player	Male	Millie		Мо	4/09/2000	0417654657	skjk@gmail.com
Junior Player	Male	Leanne		Lint	4/09/2000	0417654658	adkjaaafh@gmail.com
Junior Player	Male	Sally		Somer	8/09/2000	0417654659	adkjaaadfffh@gmail.com
Junior Player	Male	Heidi		Hills	4/09/2000	0417654660	adkjhjafh@gmail.com
Junior Player	Male	Kelly		Grey	4/09/2000	0417654661	adkjagggfh@gmail.com

Once you have completed this registration and as the team representative registering the team you can add additional players from your User Profile > Registration Tab.
Select Team Registration and +Add Players. These added players will receive an email notification inviting them to register and pay. Once they have registered, they will automatically appear in the team list.









# **TEAM REGISTRATIONS**

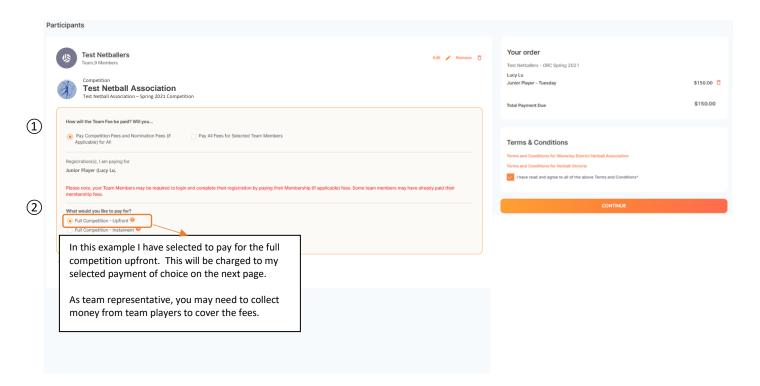




This is the review and payment selection section and your opportunity to confirm all details are correct. Click *Edit* to update players. Additional players can be added later so you can still enter the team and add players later.

- 1 Select How Competition Fees will be paid.
  - Pay Competition Fees and Nomination Fees if applicable for all this means you will pay Competition Fees (weekly court fees) and Nomination Fees (team entry fee) for the team.
  - Pay all Fees for Selected Team Members you will pay for team members selected on the previous page. A reminder if you want each team member to pay for themselves do not click the checkbox on the previous page, this will automatically send them an email inviting them to register and pay any required fees.
- 2 What would you like to pay for? Options are shown below, please note the Competition Organiser may have all or only one all these available on their registration form. Examples for each option below:
  - Full Competition Upfront Pay all competition fees now.
  - Full Competition Instalment
     Payments will be charged in instalments as set by comp organiser.

Select your method and click continue to progress.



**Full Competition – Instalments** - If this option is available, you will pay Netball Victoria Membership and any fees the Competition Organisers wish to collect at the time of registration. The remaining fees as set by the Competition Organisers will be paid over preset instalment dates.





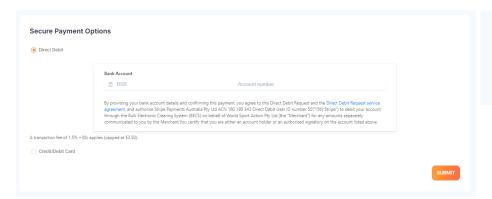


The final page is for payment. Confirm the order summary, enter payment details and click *Submit*. If there is no payment required click Submit.

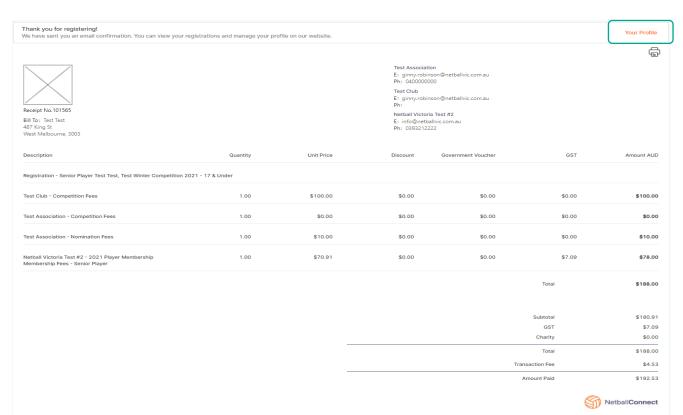
Your invoice appears on the screen. This will also be available in your Netball Connect profile. Click Your Profile top right-hand corner of the invoice. You can also login to your profile anytime via this link <a href="https://netballconnect.worldsportaction.com/login.">https://netballconnect.worldsportaction.com/login.</a> If you have forgotten your password select <a href="forgot/Reset Password">Forgot/Reset Password</a>.

**Please Note:** Players will receive an email notification to the email address you have entered asking them to complete their registration and pay fees depending upon your choices.

Payment options available (if selected by Competition Organisers) are Direct Debit – simply enter your bank BSB and account number or select to pay via credit/debit card.





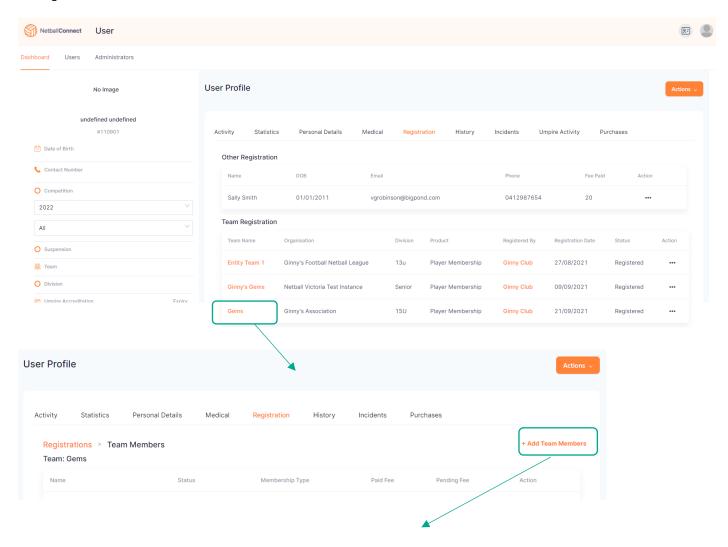


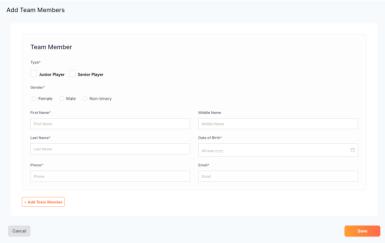






Login to your user profile <u>here</u>, to view your Team Registration. At this point you can add additional players to the team by clicking on the team name.





Enter player details. Players will receive an email notification inviting them to register and pay. Once they have registered, they will automatically appear in the team list.